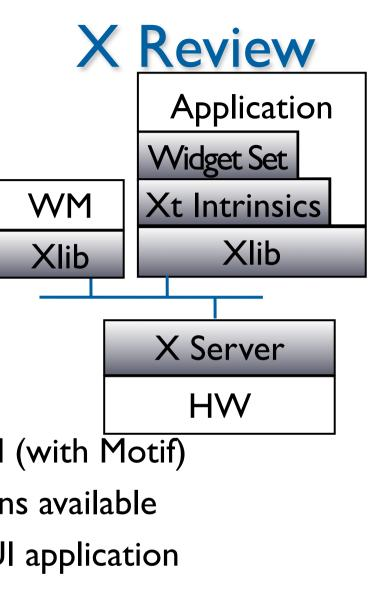


- Distributed window system
 - Server is the user's Terminal
 - Client runs the application
- Highly modular
 - (exchange WM, Widget Set)
- Available for virtually every OS
- Very successful in the UNIX world (with Motif)
- Many Open Source implementations available
- Xt intrinsics already allow OO GUI application programming







Jan Borchers

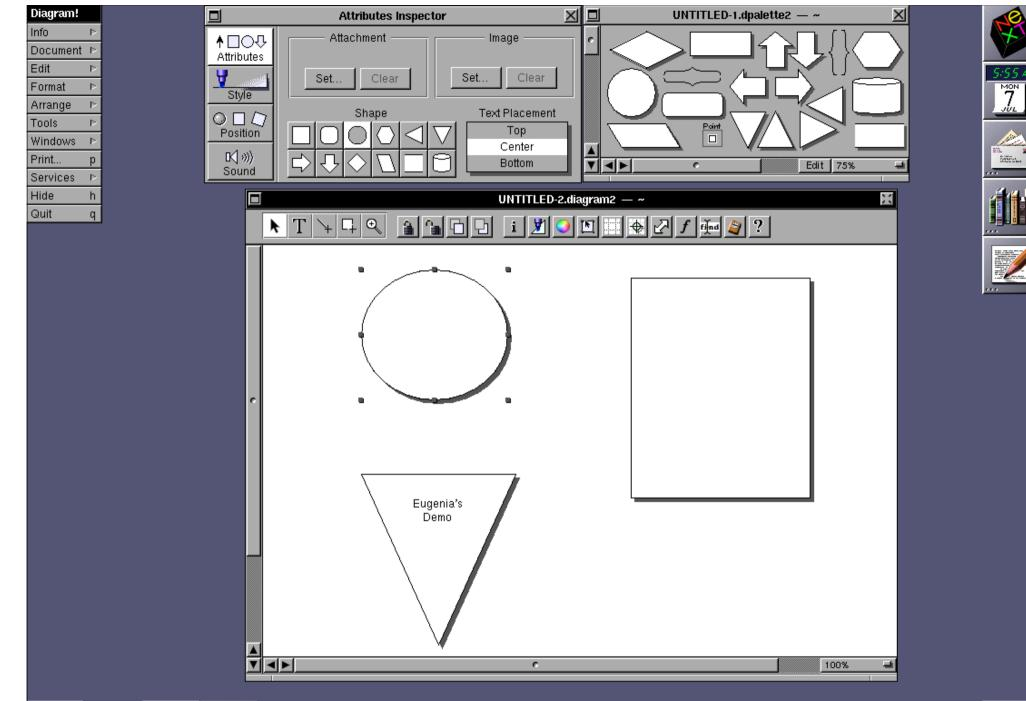


Mac OS X Roots: NeXT



- I985 Apple kicks out Jobs, who founds NeXT
- I988 NeXTSTEP 0.8: 68k, Mach kernel, 4.3BSD, Display PostScript, new Objective-C, platform for first web browser at CERN
- 1990 NeXTSTEP 2.0: Interface Builder (OO)
- 1993 Intel, SPARC, HP PA-RISC support (fat binaries), NeXT hardware dead
- NeXT&Sun: OPENSTEP, used by SunOS, HP-UX, MacOS, also on Windows NT, GNUstep













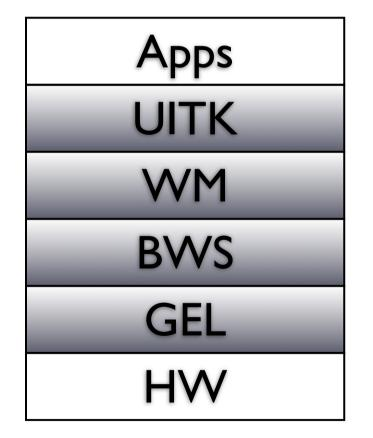
Mac OS X Roots: NeXT

- 1996 Apple purchases NeXT, Jobs back at Apple, begins replacing Mac OS towards NeXTSTEP
- 1999 Apple releases Mac OS X Preview
- Mac OS X is directly derived from NeXTSTEP/ OPENSTEP (Mach/BSD, Objective-C, Cocoa, Interface Builder, NetInfo), and combines this with other Apple technologies (UI, Multimedia)





Mac OS X: Architecture



Cocoa, Carbon, Java

WindowServer (user-level process)

Quartz 2D / Core Graphics, IOKit



Base Operating System

- Darwin (Open Source for PowerPC+Intel)
- Based on a Mach microkernel + BSD Unix
- Protected memory, preemptive multitasking
 - Single application cannot corrupt/freeze entire system




Graphics and Event Library

- Quartz 2D / Core Graphics, Display PDF
- Roots: NeWS, NeXTSTEP (Display PostScript)
- Vector-based, resolution-independent
- Quartz Extreme: GPU-based compositing (pipe entire screen through OpenGL if available)
- Quartz Extreme 2D / QuartzGL: GPU-based UI rendering (still experimental)
- Vista's XPS is similar to (Display) PDF
- The Event Library is contained in IO Kit



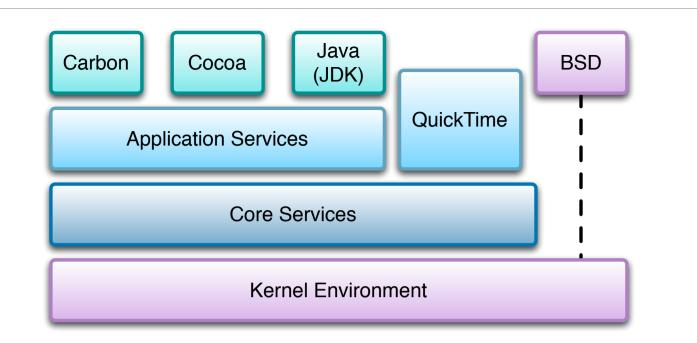
Demo: Quartz Extreme



User Interface Toolkit

- Cocoa AppKit, OO framework
- Implements Aqua Look&Feel
- Other part of Cocoa (Foundation framework) contains threads, sockets, etc.
- Written in Objective-C






- Cocoa is the recommended API for Mac OS X
 - Can be used with Objective-C or Java*
- Java SE 6 SDK is used for 100% Java/Swing applications
- Carbon is an updated version of the old Macintosh Toolbox
 - Used to easily port existing applications
 - Carbon apps run on Mac OS 9 and Mac OS X
- BSD is used for existing standard Unix applications
- WebObjects for web-based services

* Multi-API Problems

- Mac OS X has tried to please everyone
- Problem: High cost for supporting many APIs
- Consequences in 2006:
 - No new Java bindings for new Cocoa features in Mac OS X 10.5 and beyond (= "Use Objective-C!")
 - New Intel Macs do not support Classic Mac OS emulation anymore (= "Classic's dead!")
- But: New bridges for Ruby and Python since Leopard



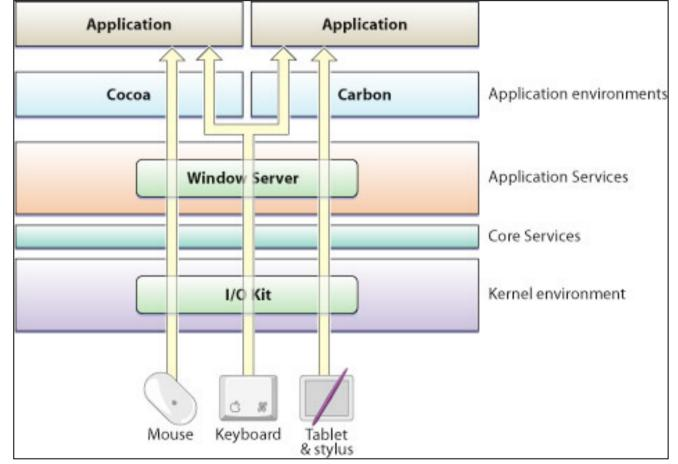


Steve Jobs burying Mac OS 9 at WWDC 2002 (personal photo)



Event Handling

- Similar to our Reference Model
- Window Server distributes events to per-application (really perprocess) queues





- Implementation language of the Cocoa framework
- Created in 1983 to combine OO principles with C
 - Inspired by Smalltalk
- In its concepts very similar to Java, unlike C++
- Dynamic typing, binding, and loading
- Protocols are analogous to Java's interfaces
- Classes are objects of type Class
 - Reflection possible (not in C++)
- Introduces few new language constructs to C



Objective-C: New C Language Constructs

- status = [socket connectToAddress:127.0.0.1 withPort:80] is analogous to Java's status = socket.connectToAddressWithPort(127.0.0.1, 80)
- for instance methods, + for class methods
- id corresponds to Object, self corresponds to this
- **@** compiler directives
 - @interface..@end, @implementation..@end,...
- Interface categories allow transparent subclassing

Dynamic Typing/Binding/Loading

- C++ is a static language, Java and Obj-C are dynamic
- Calling known methods of a subclass
 - Example: Building objects from data read from a file
 - In C++, you cannot directly call a method defined in a subclass
 - You would have to do a dynamic_cast<>
 - Obj-C (and Java) move this check to run-time
- Fragile Base Class Problem
 - To add a method to a superclass, all subclasses must be recompiled
 - In C++, a superclass must contain all methods any subclass will use
 - Dynamic Binding avoids bloated superclasses, and minimizes recompilation due to this problem



Demo: Dynamic Binding



Objective-C 2.0 (since Leopard)

- Supports automatic accessor method generation for object properties
- Allows Java-like short-hand syntax to access properties
 - [object setName:newName];
 object.name = newName;
- Features an optional garbage collection
 - only works for Objective-C Objects
 - you still have to manage any C pointers yourself
- Supports fast enumeration of collections
 - for (object in list) [object doSomething];



Manual Memory Management

- Reference counting
 - Each object stores how often it is referenced by other objects
 - If it is not used anymore, call dealloc (free memory)
- Only five methods affect reference counts
 - alloc—allocate object and set reference count to I
 - copy—copy an object. Copy will have reference count I
 - retain—increment reference count
 - release—decrement reference count
 - autorelease—automatically decrement reference count sometime after the current method



Cocoa

- The UITK (and general toolkit) of Mac OS X
 - Evolved out of NeXTSTEP
 - Cocoa's class names still give away its heritage (NSObject,...)
- Two main parts
 - Foundation: Basic programming support
 - NSObject, values, strings, collections, OS services, notifications, archiving,
 Objective-C language services, scripting, distributed objects
 - AppKit:Aqua interface
 - Interface, fonts, graphics, color, documents, printing, OS support, international support, InterfaceBuilder support
 - Largest part (over 100) are interface widgets



Cocoa Class Hierarchy

NSObject

NSEvent

NSResponder

NSWindow

NSView

NSControl NSButton etc. NSApplication NSCell (lightweight controls) NSMenu NSMenultem

etc.

- Fairly flat hierarchy
- Reason: Delegates, and categories can be used to mix in functionality
 - → no deep subclassing required
- Full hierarchy: see Online Help in Xcode





- Similar to Listeners in Java
- A delegate is a class whose methods are called from another class that wants to plan for extending its functionality
 - E.g., you can write a delegate class for NSTableView that will get called when the user changes the width of a column
- Delegates solve the fragile base class problem
 - If NSTableView is changed, the delegate class doesn't need to be recompiled



Example: NSTableView Delegate Methods

Moving and resizing columns

- tableView:didDragTableColumn:
- tableViewColumnDidMove:
- tableViewColumnDidResize:

Selecting in table

- selectionShouldChangeInTableView:
- tableView:shouldSelectRow:
- tableView:shouldSelectTableColumn:
- tableViewSelectionIsChanging:
- tableViewSelectionDidChange:

Responding to mouse events

- tableView:didClickTableColumn:
- tableView: mouseDownInHeaderOfTableColumn:

Editing a cell

 tableView: shouldEditTableColumn:row:

Displaying a cell

 tableView: willDisplayCell:forTableColumn:row:

Displaying tooltips

 tableView: toolTipForCell:rect:tableColumn: row:mouseLocation:

Allowing variable height rows

– tableView:heightOfRow:



Protocols

- Similar to Java's interfaces
- Mostly replace the need for multiple inheritance



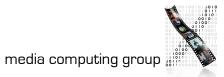
Categories: Extending a class without subclassing

- Example: Add a "find&replace" method to NSString
 - Could subclass "MyNSString"—but then have to change all code to use that new class
 - Could change NSString itself—but that would require access to the source code for that class (and recompiling, rebinding any code using it,...)
 - Instead: Create a category "NSStringExtensions": @interface NSString (NSStringExtensions)

@end

- Any code using NSString can now use the find:replaceWith: method
- An advantage of the Dynamic Loading possible with Objective-C

Demo: Categories



Events and Actions

- Events are generated by user or system (e.g., periodic events)
 - Corresponds to input "I" from our formal widget model
- Actions are generated by objects (e.g., menus) in response to lower-level events
 - Corresponds to actions "A" from our formal widget model
 - InterfaceBuilder lets developer connect actions to custom objects (e.g., from a button to a custom class), using "IBAction" constant in the source



Responders

- Most UI objects are subclasses of NSResponders and can respond to events
- NSApplication can find a responder that can handle an event (respondsToSelector), then call its method directly
- Framework takes care of Responder Chain
 - Events are passed on along the responder chain (key window → main window → application) until they can be handled by some object
- Applications, windows, views, etc. can be extended by adding a delegate without having to subclass them



Outlets

- Outlets are instance variables to refer to other objects
 - InterfaceBuilder knows about them and lets the developer connect outlets graphically ("IBOutlet" constant)
 - Example: A custom class that wants to display a result in a text field needs an outlet

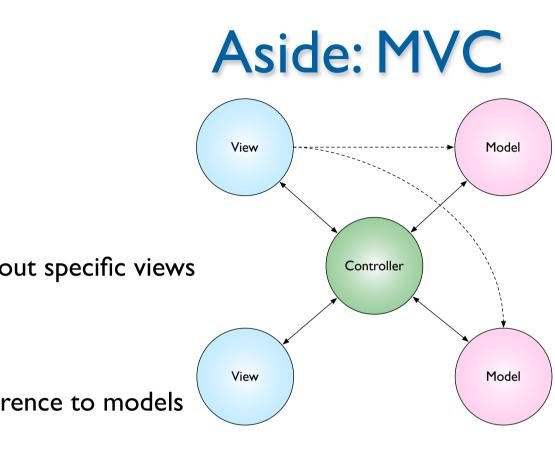




Interface Builder

- Graphical tool to create UIs for Cocoa (and Carbon) applications
- Tied into development environment (Xcode)
- Resources are stored in xib files (XML Interface Builder)
 - used to be nib (NeXTSTEP Interface Builder)
- An application reads its main xib file automatically when it starts up
- Additional xib files can be read when needed (for transient dialogs, etc.)





- Model
 - store and change data
 - should never know about specific views
- View
 - parts of the UI
 - sometimes have a reference to models
- Controllers
 - sets up connections
 - translate actions into model specific commands (click \rightarrow add item)
 - relays changes in the model to appropriate views (disable a button, update a table)



Demo: Interface Builder Basics



Interface Builder: Defining the Look

- Interface Builder supports the developer when visually laying out the user interface
- Guides (similar to Photoshop) help to adhere to the visual aspects of the Aqua Design Guidelines (the Mac OS X Look and Feel)
- This helps design the View in the MVC (Model–View–Controller) paradigm



Demo: Interface Builder —Layout Support



Interface Builder: Defining the Feel

- Not just visually define the widgets in a UI (specify static UI layout—which is what most UIDS support), but also connections between widgets and custom classes of the application (dynamic UI behavior)
- Linking View and Controller
- Can even synthesize Controller to directly link View and Model
- UI can be tested inside Interface Builder without compiling or writing any code



Example User input via an NSButton is connected to the convert() method of a custom TempController class in an application.

		O O Button Connections	0
💿 🔿 Untitled 💬	\varTheta 🔿 🔿 Temperature Converter	formatter	0
		menu	0
		nextKeyView	0
View Mode Info Search Field	Fahrenheit:	▼ Sent Actions	
		convert:	ller 🔘
	Celsius:	Received Actions	
		fax:	0
Filels Owners - First Bernarden - Arabitation - Fast Manager	Convert	performClick:	000000
File's Owner First Responder Application Font Manager		print:	0
		takeDoubleValueFrom:	0
Ner Opa		takeFloatValueFrom:	0
Sant As.		takeIntegerValueFrom:	0
Main Menu Window (Tem Temp Controller		takeIntValueFrom:	0
		takeObjectValueFrom:	0
		takeStringValueFrom:	0
		Accessibility link	0
		title	00
		Accessibility References	
0		link	0
		title	0
		Referencing Outlets	
		New Referencing Outlet	0
			0

Demo: Interface Builder Connecting Actions, Testing



Interface Builder: Defining the Feel

- Suggests a more user-centered implementation process that starts with the user interface, not the application functionality
 - Interface Builder synchronizes with source code skeleton that can then be filled in
 - Interface Builder uses special constants to include hints about outlets and actions in the source code



Cocoa Bindings

- Cocoa Bindings are an approach to keep MVC Model and MVC View synchronized without having to write a lot of glue code
- Example: Keeping a displayed table of students (View) synchronized with the corresponding array (Model) of data in memory, and also with a label showing the number of students (another View)
- Cocoa Bindings define the MVC Controller



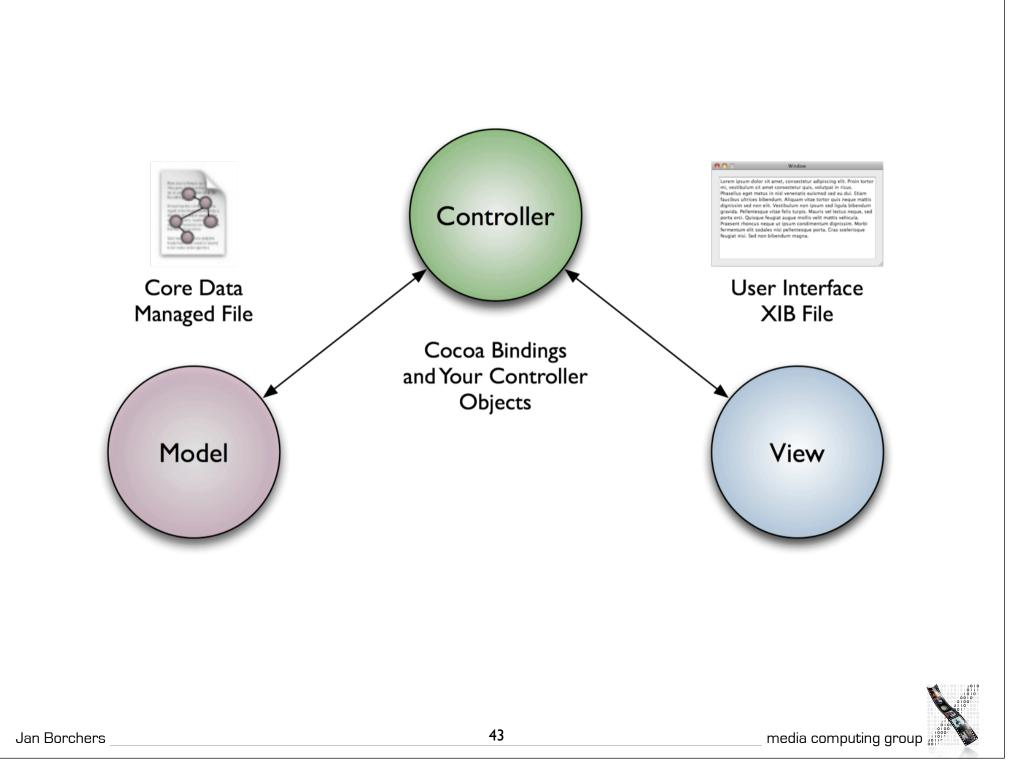
Demo: Cocoa Bindings in Interface Builder



Core Data: Defining the MVC Model

- Object-graph management and persistence framework
- To define application data model graphically
- Provides common functionality
 - Undo, Redo
 - Persistence (save to disk, read from disk in XML or SQLite format)





Demo: Core Data



Core Image, Core Audio, Core Animation


- Core Image: Framework for GPU-accelerated image display, contains a large and extensible set of Image Units (visual effects, transitions, and filters) that can be combined at runtime, and used by any app developer
- Core Audio: toolbox of Audio Units for audio effects and digital audio signal processing
- Core Animation: implicit animation support for the UI



Demo: Core Image Fun House



Demo: Core Audio—AULab



Demo: Core Animation



Jan Borchers

_ media computing group 🎆

Webclips, Dashcode, Automator

- Webclips
 - Windows to websites
 - Updated automatically
- Dashcode
 - Programming environment for Dashboard Widgets
 - Bases on web technology (JavaScript, HTML, Images)
- Automator
 - End user scripting tool
 - Like graphical shell scripts

Demo: Webclips, Dashcode, Automator



More Information

 Apple Developer Documentation: <u>http://developer.apple.com/</u>